# **ZANEEN**<sub>®</sub>

-

## **ETEREA PORTABLE**

#### E9B151-

base number	Color	Finish
	Temperature	Options

1. To build a product code in our configurator select the specify button on the base model # product page

2. To build a manual product code on this datasheet choose from the options listed below in blue font and add the suffix to the base model #

#### GENERAL

Series: Eterea	
Brand: Platek	
Division: Exterior	
Nounting Type: Portable	
Nounting Location: Floor	
Subcategory: Floor	
PHYSICAL	
Shape: Rectangle	
ength (mm): 216	
-ength (in): 8 ½	
Nidth (mm): 216	
Nidth (in): 8 ½	
Height (mm): 455	
Height (in): 17 <sup>15</sup> / <sub>16</sub>	
ight Distribution: Direct	
Neight (kg): 6.3	
Neight (lbs): 13.8	
Diffuser: White Tempered Glass	
Fixture Finish: WHI / ANT / COR	
Holder Finish: Chrome	
Fixture Material: Stainless Steel	
Cable Details: Supplied with one power supply cable 5m in length	
Jpon Request: Bolt Down	

#### ELECTRICAL

Lamp Type: LED	
Input Wattage (W): 17.5	
Total Output Wattage (W): 16.5	
Dimming: Non-Dimmable	
Input Voltage (V): 120	

#### LED

Color Temperature (°K): 3000 / 4000	
Max. Delivered Lumen (lm): 735 / 765	
Nominal Lumen (lm): 1550 / 1612	
CRI: >80 CRI	
Lamp Life (hrs): 60000	

### OPTICAL

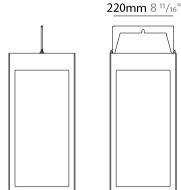
#### Optic°: 114

#### **RATINGS AND CERTIFICATIONS**

Certified By: Certified for North American Standards
IP rating: IP65
IK Rating: IK08
Bug Rating: B0 U0 G0
Upon Request: Higher Maximum Ambient Temperature

DATE	 	 	 
QUANTITY			
SPECIFIER			
TYPE			
PROJECT			









Ε

3 9/16" 90mm

455mm 17<sup>15/16"</sup>

Available for International specifications by adding 'INT' at the end of the existing Model #. For assistance on 'custom' specifications, contact zteam@zaneen.com.

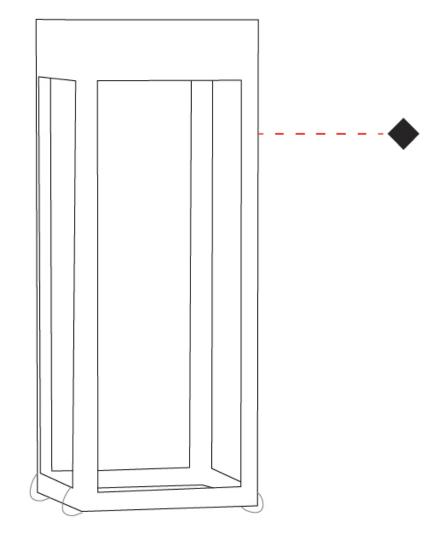
In a constant effort to supply the best product, we reserve the right to change specifications or materials without notice. The most recent specification sheets are found at zaneen.com



**ETEREA PORTABLE** 

E9B151-

PROJECT



Zaneen Group Inc. © 2024, T 1800-388-3382, F 416-247-9319, www.zaneen.com

Available for International specifications by adding 'INT' at the end of the existing Model #. For assistance on 'custom' specifications, contact zteam@zaneen.com.

Ε

# **ZANEEN**<sub>®</sub>

### **ETEREA SURFACE**

#### E9W609-

base number	Color	Finish
	Temperature	Options

\_

1. To build a product code in our configurator select the specify button on the base model # product page

2. To build a manual product code on this datasheet choose from the options listed below in blue font and add the suffix to the base model #

#### GENERAL

Brand: PlatekDivision: ExteriorMounting Type: SurfaceMounting Location: WallSubcategory: Wall EffectPHYSICALShape: RectangleLength (mm): 216Width (mm): 216Width (in): 8 $\frac{1}{2}$ Height (mm): 455Height (in): 17 $\frac{15}{15}$ Light Distribution: DirectWeight (kg): 6.1Weight (lbs): 13.4Diffuser: White Tempered Glass
Mounting Type: SurfaceMounting Location: WallSubcategory: Wall EffectPHYSICALShape: RectangleLength (mm): 216Length (in): $8\frac{1}{2}$ Width (mm): 216Width (in): $8\frac{1}{2}$ Height (in): $17\frac{15}{16}$ Height (in): $17\frac{15}{16}$ Light Distribution: DirectWeight (kg): $6.1$ Weight (lbs): $13.4$
Mounting Location: WallSubcategory: Wall EffectPHYSICALShape: RectangleLength (mm): 216Width (mm): 216Width (in): 8 $\frac{1}{2}$ Height (mm): 455Height (in): 17 $\frac{15}{16}$ Light Distribution: DirectWeight (kg): 6.1Weight (lbs): 13.4
Subcategory: Wall EffectPHYSICALShape: RectangleLength (mm): 216Length (in): 8 $\frac{1}{2}$ Width (mm): 216Width (in): 8 $\frac{1}{2}$ Height (mm): 455Height (in): 17 $\frac{15}{16}$ Light Distribution: DirectWeight (kg): 6.1Weight (lbs): 13.4
PHYSICAL   Shape: Rectangle   Length (mm): 216   Length (in): 8 $\frac{1}{2}$ Width (mm): 216   Width (in): 8 $\frac{1}{2}$ Height (mm): 455   Height (in): 17 $\frac{15}{16}$ Light Distribution: Direct   Weight (kg): 6.1   Weight (lbs): 13.4
Shape: Rectangle   Length (mm): 216   Length (in): $8\frac{1}{2}$ Width (mm): 216   Width (in): $8\frac{1}{2}$ Height (mm): 455   Height (in): $17\frac{15}{16}$ Light Distribution: Direct   Weight (kg): $6.1$ Weight (lbs): $13.4$
Length (mm): 216   Length (in): $8\frac{1}{2}$ Width (mm): 216   Width (in): $8\frac{1}{2}$ Height (mm): 455   Height (in): $17\frac{15}{16}$ Light Distribution: Direct   Weight (kg): 6.1   Weight (lbs): 13.4
Length (in): $8\frac{1}{2}$ Width (mm): 216Width (in): $8\frac{1}{2}$ Height (mm): 455Height (in): $17\frac{15}{16}$ Light Distribution: DirectWeight (kg): 6.1Weight (lbs): 13.4
Width (mm): 216Width (in): $8\frac{1}{2}$ Height (mm): 455Height (in): $17\frac{15}{16}$ Light Distribution: DirectWeight (kg): 6.1Weight (lbs): 13.4
Width (in): 8 $\frac{1}{2}$ Height (mm): 455   Height (in): 17 $\frac{1}{1_{16}}$ Light Distribution: Direct   Weight (kg): 6.1   Weight (lbs): 13.4
Height (mm): 455Height (in): 17 $\frac{15}{1_{16}}$ Light Distribution: DirectWeight (kg): 6.1Weight (lbs): 13.4
Height (in): 17 <sup>15</sup> / <sub>16</sub> Light Distribution: Direct Weight (kg): 6.1 Weight (lbs): 13.4
Light Distribution: Direct Weight (kg): 6.1 Weight (lbs): 13.4
Weight (kg): 6.1 Weight (lbs): 13.4
Weight (lbs): 13.4
Diffuser: White Tempered Glass
Fixture Finish: WHI / ANT / COR
Holder Finish: Chrome
Fixture Material: Stainless Steel
Cable Details: Supplied with one power supply cable 5m in length

#### ELECTRICAL

Lamp Type: LED
Input Wattage (W): 17.5
Total Output Wattage (W): 16.5
Dimming: Electronic Low Voltage Dimming to 20%
Input Voltage (V): 120

### LED

Col	or	lemp	perature	(°K): 3	30	00,	/ 4	1000	

Max. Delivered Lumen (lm): 735 / 765	
Nominal Lumen (lm): 1550 / 1610	
CRI: >80 CRI	
Lamp Life (hrs): 60000	

#### OPTICAL

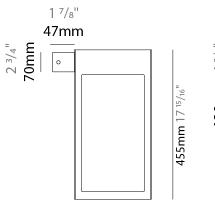
Optic°: 114
Beam Angle: Wide

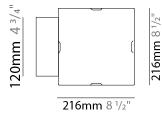
#### **RATINGS AND CERTIFICATIONS**

Certified By: Certified for North American Standards
IP rating: IP65
IK Rating: IK08
Bug Rating: B0 U0 G0
Upon Request: Higher Maximum Ambient Temperature

PROJECT			
TYPE			
SPECIFIER			
QUANTITY			
DATE			







F

Zaneen Group Inc. © 2024, T 1800-388-3382, F 416-247-9319, www.zaneen.com

Available for International specifications by adding 'INT' at the end of the existing Model #. For assistance on 'custom' specifications, contact zteam@zaneen.com.

In a constant effort to supply the best product, we reserve the right to change specifications or materials without notice. The most recent specification sheets are found at zaneen.com

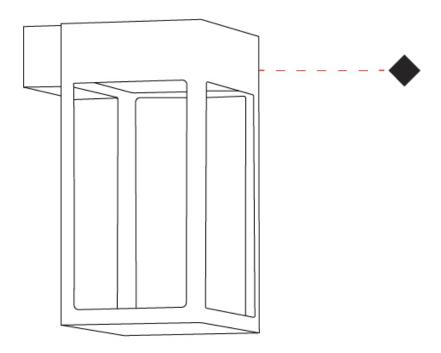
Page 3/6



# **ETEREA SURFACE**

E9W609-

PROJECT			
ТҮРЕ			
SPECIFIER			
QUANTITY			
DATE			





Available for International specifications by adding 'INT' at the end of the existing Model #. For assistance on 'custom' specifications, contact zteam@zaneen.com.




# **ETEREA**

#### **Fixture Finish**



Anthracite - ANT



**Holder Finish** 

Digital: Not all screens are calibrated the same, and therefore, colors will appear differently between screens. Physical: When texture is involved, there will be variations in color, character and tone within a product series and between product families.

Zaneen Group Inc. © 2024, T 1800-388-3382, F 416-247-9319, www.zaneen.com

Available for International specifications by adding 'INT' at the end of the existing Model #. For assistance on 'custom' specifications, contact zteam@zaneen.com.

Ε

# ZANEEN.

# ETEREA

PROJECT

TYPE

SPECIFIER QUANTITY

DATE

# LEGEND

					an a sight ED (up as no sucred) DCD DCDW( to us a bla
	floor-mounted	¥	pivotable	$\circledast$	special LED (upon request) RGB, RGBW, tunable, gold+, meat+, art+, fashion+
$\overline{}$	wall and ceiling: recessed and surface mounted	3	rotating	0	warm dim / natural dimming LED
$\uparrow$	ceiling-mounted and wall-mounted	Œ	illuminate tilted	Ø	rechargeable battery powered
$\rightarrow$	wall-mounted	T	color of suspension cable	111 1960	fixture with natural vivid LED (upon request)
Y	omni-directional light distribution	+	length of suspension cable	CRI	color rendering index
À	direct light distribution	$\Box$	reflector degree selection	ĸ	color temperature
X	direct/indirect light distribution	s s	super spot	LM	lumen (luminous flux)
Y	indirect light distribution	ĺ	lens		efficacy (lumens per watt)
	asymmetric light distribution	8	lens pack	UGR	Unified Glare Rating (UGR) range from 5-40
	aura light distribution	0	shine ring	318	marine grade (AISI 316 stainless steel)
R	round wall or ceiling cut-out	$\odot$	integrated shine ring with diffuser	٢	walk on
5	square wall or ceiling cut-out	Ċ	free individual colors 01-29	۲	drive on
d d	the supplied jig specifies the cutout dimensions	Ĩ	individual colors: 00 (free of charge), 01-25 (extra charge)	<b>OSC</b>	Dark Sky Compliance
<b>(</b> +,+)	minimum distance (meters) lamp - object	۲	luminaire part to be colored (F1)	Ġ	Americans with Disabilities Act (less than 4" off the wall located between 27"-84" from floor)
£	recessed depth		luminaire part to be colored (F2)		lamp protected against explosion
1	ceiling thickness in mm		luminaire part to be colored (F3)		blown glass using traditional methods by master glass blower
	ceiling thickness selection		luminaire part to be colored (F4)		acoustic material
	dimmable DP (phase), DV (0-10V), DD (dali), DS (step-dim)	۲	luminaire part to be colored (F5)		protection class I, protection insulation
	included or excluded LED driver/transformer/ control gear		color of 3-circuit adaptor		protection class II, protection insulation
R	separately switchable	$\odot$	indirect diffuser		ETL Certified to UL and CSA Standards
シリ	sensor	D	direct diffuser	c (UL) us	UL Certified to UL and CSA Standards
(I)	remote control	$\odot$	ball-proof (upon request)	۹.	CSA Certified to UL and CSA Standards
2	available upon request	U	accessory	$(\mathbf{Z})$	Certified for North American Standards

# **IP RATING**

IP20	protected against ingress of solid bodies greater than 12.5mm (finger)
IP33	protected against ingress of solid bodies greater than 2.5mm protected against sprays of water up to 60 degrees from the vertical (rain)
IP40	protected against ingress of solid bodies greater than 1mm (wire) no protection against the ingress of moisture
IP43	protected against ingress of solid bodies greater than 1mm (wire) protected against sprays of water up to 60 degrees from the vertical (rain)
IP44	protected against ingress of solid bodies greater than 1mm (wire) protected against water splashed from all directions
IP54	protected against limited ingress of dust (wet rooms/covered outdoor areas) protected against water splashed from all directions
IP65	protected against ingress of dust protected against jets of water
IP66	protected against ingress of dust protected against powerful jets of water or heavy seas
IP67	protected against ingress of dust protected against immersion of water between 15cm - 1m for 30 minutes
IP68	protected against ingress of dust protected against immersion of water under pressure for long periods

# **IK RATING**

КО1	protected against 0.14 joules impact (equivalent to 0.25kg mass dropped from 56mm above the surface)
IK02	protected against 0.2 joules impact (equivalent to 0.25kg mass dropped from 80mm above the surface)
КОЗ	protected against 0.35 joules impact (equivalent to 0.25kg mass dropped from 140mm above the surface)
КО4	protected against 0.5 joules impact (equivalent to 0.25kg mass dropped from 200mm above the surface)
КО5	protected against 0.7 joules impact (equivalent to 0.25kg mass dropped from 280mm above the surface)
KOS	protected against 1 joules impact (equivalent to 0.25kg mass dropped from 400mm above the surface)
КОТ	protected against 2 joules impact (equivalent to 0.5kg mass dropped from 400mm above the surface)
КОВ	protected against 5 joules impact (equivalent to 1.7kg mass dropped from 300mm above the surface)
К09	protected against 10 joules impact (equivalent to 5.0kg mass dropped from 200mm above the surface)
К10	protected against 20 joules impact (equivalent to 5.0kg mass dropped from 400mm above the surface)

August 26, 2024, 12:02 pm